





# RESEARCH ARTICLE



Received on: 05-11-2014 Accepted on: 10-01-2015 Published on: 21-01-2015

#### Abdalla Eltoum Ali

Department of Clinical Chemistry. Faculty of Medical Laboratory Sciences. Alzaiem Alazhari University. Khartoum, Sudan **Email:** Abouali20@yahoo.com

## **QR Code for Mobile users**

Conflict of Interest: None Declared !

DOI: 10.15272/ajbps.v4i40.628

### Assessment Criteria for Accreditation of Government Hospitals' Laboratories in Sudan according to the international standards. Khartoum State – Sudan.

Abdalla Eltoum Ali<sup>\*1</sup>, Mohammed Ahmed I Holi<sup>2</sup>, Mohammed M. Osman<sup>3</sup>, Salah Abdelgader Elmahadi <sup>4</sup>

<sup>1</sup>.Department of Clinical Chemistry. Faculty of Medical Laboratory Sciences. Alzaiem Alazhari University. Khartoum, Sudan

<sup>2</sup>.Department of Microbiology. Faculty of Medical Laboratory Sciences. Alzaiem Alazhari University. Khartoum, Sudan

<sup>3</sup>. Department of Pathology, Faculty of Medicine, University of Khartoum, Sudan

<sup>4</sup>. Department of Clinical Chemistry , Faculty of Medical Laboratory Sciences, The National Ribat University, Sudan.

#### Abstract

**Introduction**: The international standard Clinical Pathology Accreditation UK, WHO-AFRO accreditation and ISO 15189 Medical laboratories -Particular requirements for quality and competence are the basis for this accreditation. These requirements not only require a management system and manual in the medical laboratory but also require that the laboratory be found competent to perform specific medical tests or types of tests.

**Objective**: The study aimed to assessment Governmental Hospitals' Laboratories situation and their performance according to international standards scale.

**Methods**: The present study designed descriptive Series of case studies in thirty eight Government Hospitals' Laboratories located in Khartoum state, the intervention application of Continuous Quality Improvement techniques to assess laboratories processes; total Quality Systems standards into laboratories were measured by Checklist contain standards elements and score of each element was conducted according to their importance of international standards. The quality control in this study was carried out for 15 tests, used control sera.

**Results**:-Results availability of international standards for total quality management implementation in the laboratories is between 36% -86% the mean 65%, the safe laboratory design and organization 77.5%, laboratory organization 48.5%, document and management system 45.5%, quality of Personnel management 55.5%.

The observed errors of laboratories in the preanalytical phase of testing were 60% and 37% in analytical phase, only 3% errors was reported in the postanalytical phase, continual improvement for laboratories auditing 26%. The quality control program 67% had internal quality control, 33% had national quality control, and the acceptability of quality control results for all laboratories was 72%, total absolute error 55.56%, inaccuracy (variation) 11.5%, imprecision CV 25.1%.

**Conclusion**: This study showed significant correlation between adoption of international standards and improved of accuracy and reliability on medical laboratories tests.

**Keywords**: Quality Management System, Quality control, ISO/IEC 17025, ISO 15189, CPA.

Cite this article as:

Abdalla Eltoum Ali, Mohammed Ahmed I Holi, Mohammed M. Osman. Salah Abdelgader Elmahadi. Assessment Criteria for Accreditation of Government Hospitals' Laboratories in Sudan according to the international standards. Khartoum State – Sudan. Asian Journal of Biomedical and Pharmaceutical Sciences; 04 (40); 2014, 18-25.

#### **INTRODUCTION**

Quality management is defined as the part of the overall management function that determines and implements quality policy, It was gradually that by doing the right things from the beginning, i.e. relevantly, timely, and effectively from economic point of view, would satisfy the needs set and stated by the many stakeholders of medical laboratories. <sup>(1,2)</sup>.

The importance of quality in the functioning of health care laboratories in developing countries has been universally recognized. Laboratories practicing the principles of quality assurance generate relevant, reliable and cost-effective results.<sup>(3)</sup>

Every laboratory takes great pains to ensure that the methods in use continue to produce reliable result, a reliable and quality laboratory service is achieved and sustained not just by implementing quality control of laboratory tests.<sup>(4)</sup>

Total quality management those areas of laboratory practice that most influence how laboratory service functions and uses its resources to provide a quality and relevant service.<sup>(5)</sup>

Throughout the 1980s and the 1990s, much attention has been paid to principles of quality management associated with organizational structures, responsibilities, procedures, processes, and resources.<sup>(6)</sup>

So quality assurance system, which is management system, designed to give the maximum confidence and represent all the activities under taken to predict and prevent poor quality.<sup>(7)</sup>

Quality assurance system in laboratory diagnostic services involves all measures that can be taken to improve the efficiency and effectiveness of the service and thus enhance the trust in the laboratory result.<sup>(8)</sup>

It means service, which gives people what they need, as well as what they want and does so low cost. <sup>(9)</sup>

The quality control and quality assessments represent part of quality assurance, which aim at predicting and preventing problems. Quality assurance utilizes quality control and the methods of the quality management cycle to assure the quality of a service.<sup>(8)</sup>

The increasing role of national and international standardizing bodies is stressed as well as implementation of rules of "good laboratory practice". Objectively established quality goals for all services are highly needed in order to provide a rationale for the efforts dedicated to quality improvements. Quality goals for many clinical chemistry and haematology investigations are now available.<sup>(10)</sup> Accreditation has verified that procedures and results are technically valid, that laboratory staff is competent, and confirms that the laboratory conforms to a quality management system.

Within the UK there are two laboratory accreditation bodies, operating in complementary fields, the United Kingdom Accreditation Service [UKAS] and Clinical Pathology Accreditation (UK) Ltd [CPA]. <sup>(11,12)</sup>

Most clinical laboratories in the UK have now had several years experience of accreditation. <sup>(11)</sup>

WHO has consistently advocated implementation and assessment of quality in health laboratories. In order to provide technical assistance to member States to strengthen their quality systems and establish an accreditation mechanism, an intercountry workshop was organized in Thailand, Fifteen countries participants attended the workshop. It was facilitated by experts from the Bureau of Laboratory Quality Standards. <sup>(13)</sup>

The World Health Organization Regional Office for Africa (WHO AFRO) established a stepwise approach, using a 0- to 5-star scale, to the recognition of evolving fulfilment of the ISO 15189 standard rather than passfail grading. WHO AFRO's accreditation process is not replace established intended to ISO 15189 accreditation schemes, but rather to provide an interim pathway to the realization of international laboratory standards. Laboratories that demonstrate outstanding performance in the WHO-AFRO process will be strongly encouraged to enroll in an established ISO 15189 accreditation scheme.<sup>(14)</sup>

Thailand has developed and successfully implemented such a model, where national standards for health laboratories have been developed and initially applied on a voluntary basis. Once the national standards have been implemented, laboratories are in a better position to meet the requirements of international standards. Thailand adopted this approach with a high degree of success. <sup>(15)</sup>

The accreditation program of clinical laboratories based on ISO 15189 has been introduced in many countries, except for those in USA where all clinical laboratories must be required to follow the federal law, CLIA'88. It will certainly help the accredited clinical laboratories improve their quality and competence, In Japan started the accreditation program for clinical laboratories, based on ISO 15189:2003.<sup>(16)</sup>

This standard has commonly been employed as an accreditation tool for clinical laboratory in Europe and Australia.<sup>(17)</sup>

Ongoing evaluation and improvement processes are essential to ensure that the service provided by the laboratory meets the needs and requirements of users, Internal audit of quality management system provides evidence to demonstrate that the quality management system has been effectively established, implemented and maintained and Internal audit of pre examination, examination and post examination processes is required to ensure that they are being conducted according to agreed procedures. Calibration and Internal quality control helps to ensure that the examinations are being correctly performed.<sup>(16, 18)</sup>

EQAS is a schematic external assessment plays an important role in the quality management system, especially in health laboratories, and is a very specific and specialized part of the monitoring process. <sup>(16,18)</sup>

#### **MATERIAL & METHODS**

The basic requirement for total quality management were evaluated in thirty eight governmental laboratories located in Khartoum State- Sudan ,the study was designed as analytical and descriptive study to evaluating governmental hospitals laboratories situation and laboratories performance on quality Indicators with international standards scale , the evaluation by questionnaire are covering the managerial and technical requirements standards is adopted or not adopted in laboratory (YES or NO) theses include the following :-

**Organization and management:** system (Quality policy, plans, Quality manual, Document control, Control of process & quality records and Control of clinical material).

**Personnel**: (Professional direction ,Personnel management ,Staff orientation and induction, Job descriptions and contract ,Staff records ,Staff annual joint review ,Staff training and education)

**Premises & environment**: (Premises and environment, Facilities for staff, Facilities for patients, Facilities for storage, Health and safety and safe laboratory design)

**Equipment and materials:** (Management of equipment, reagents, calibration and quality control material)

**Pre- examination processes:** (Information for users and patients, Request form Specimen collection and handling, Specimen transportation, Specimen reception, Referral to other laboratories)

**Examination processes**: (Selection and validation of examination procedures, Examination procedures, assuring the quality of examinations

**Post examination processes:** (Reporting results, the report, error calculation, Transcription errors, result report in wrong unit, Clinical advice & interpretation).

**Evaluation & quality assurance**: Evaluation and improvement processes (External and Internal audit of quality management system, External Internal audit of examination processes, External quality assessment).

World Health Organization (WHO) Regional Office for Africa (AFRO) accreditation scheme: showing the stepwise recognition of laboratory performance. Based on the percentage score, laboratories are assigned an accreditation level, based on 1 to 5 stars. Laboratories International standards or CAP and ISO 15189 accreditation, but to serve that receive a 5-star rating are strongly encouraged to transition to an internationally established accreditation scheme. Laboratories will be recognized on a 0- to 5-star ascending scale according to international standards ISO15189. Laboratories that fail to achieve at least 55% on assessment will not be awarded a star ranking ,1star rate between 55% to 64% , 2 - star 65% to 74% , 3- star 75% to 84% and 4- star 85% to 94%. Laboratories that achieve 95% or more will receive a 5star rating laboratories that receive a 5-star rating are strongly encouraged to transition to an internationally established accreditation scheme.

**Quality control** :The quality control assessment in this study we gave two samples to each laboratories normal and abnormal quality control sera for measuring 15 clinical chemistry tests routine investigation and the major testes required these tests are: glucose, urea, creatinine, Sodium, potassium, calcium,, phosphate, uric acid, cholesterol. Triglyceride, albumin, bilirubin, alkaline phosphatase, Alanine aminotransferase (ALAT) and Aspartate aminotransferase (ASAT) were chosen for this purpose being most common tests in clinical laboratories.

#### **Ethical clearance:**

Approval was obtained from The Health Laboratories Administration – Ministry of Health Khartoum State and the director of the laboratories.

**Data analysis**: The data was analyzed by SPSS software and formulated into figures and tables used the Microsoft Excel computer program.

Collected data was quantified by zero score for no standards adopted in laboratories and 1 score for yes available standards adopted in laboratories according to international standards. The quality control results analysed by statistical quality control (Inaccuracy, total error, total absolute error).

#### % Variation:

(Mean- Expected volume) / Expected Volume X 100 (Measure of accuracy).

**Relative error (RE %):** Relative error (RE %) (Inaccuracy %): Relation between the absolute error and the mean value in percentage.

**Precision**: Is the reproducibility of a method, or the degree of variation to be expected when a sample is analyzed repeatedly by a given method.

%CV= (SD/ Mean) X 100 (measure of precision).

**Absolute error (A.E):** Difference between estimated value and the mean Value (CL. target mean). Total Absolute Error% AFTER the total error %calculated to all parameters as mentioned above. The sum of total error to all parameter without +- sign, divided by the number of parameter calculated Is the average of total error without +- sign

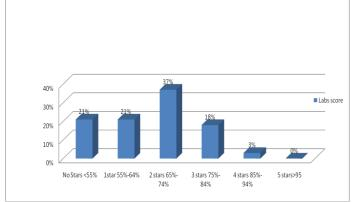
**Total Error %** 

#### Abdalla Eltoum Ali et al: Asian Journal of Biomedical and Pharmaceutical Sciences; 4(40) 2014,18-25.

Total error %( measurement error) (the maximum permissible (error) is the sum of random error (cv) and the systematic error (AE %). MPE (%) = 1.65CV + SE (%) were SE% is the AE% (Affected by the sign of the AE %) **Results**  Thirty eight governmental laboratories located in Khartoum State presented in this study the results of assessment the current situation of the laboratories in table (1) the Premises & Environment of Lab's.

Standards scale required	Management System	Premises & Environment of Lab's.	Quality of Personnel management	Safety for Lab's Staffs	Quality Assurance	Total Quality Management
Available	52%	71 %	55.5%	66%	77%	65%
Not available	48%	29%	45.5%	34%	23%	35%
Notice	Quality Planning = 17% , Document control =45%		Staff training &education =24%	Vaccination of staff =16%	Patient Identification = 8%	

Table (1): The standard of TQM Adopted in 38 Hospital Laboratories according to International Laboratory Standards



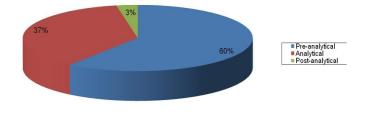
**Figure (1):** The distribution of the 38 laboratories according the WHO –AFRO step-Wise laboratory accreditation process.

# **Laboratory organization & safe laboratory design:** some laboratory lack facilities of the patient reception, 6 = 17% of the laboratories have quality policy and quality planning, 16% of laboratories staff have vaccination and most lack of continues training education.

the World Health Organization Regional Office for Africa (WHO AFRO) established a stepwise approach, using a 0- to 5-star scale, to the recognition of evolving fulfilment of the ISO 15189 standard in Figure (1) most of labs have 2 stars =37% of labs no laboratory have 5 tars.

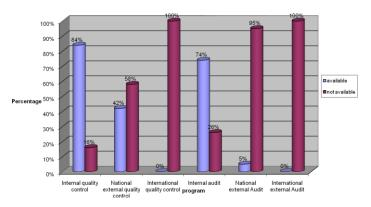
**Quality improvement processes** : most of the laboratories have internal quality control, all laboratories have no international quality control, Laboratories Audit system 2= 5% of the laboratories have national audit and no laboratories have international audit figure (3).

**Quality assurance** : the 60% Of the errors in pre analytical steps, in analytical phase most of the laboratories don't use quality control material in every batch , in post analytical phase the errors occurs are few = 3 % of the errors, the most errors occurs in the laboratories is pre- analytical as shows in figure (2).





**Quality control results:** In this study most of instrument is manual few automation = 5% used in laboratories participate in this study results of quality control, used normal control sera (average) test results CV(imprecision) 28.9%, Variation (inaccuracy) 10.4% and total absolute errors 57.5% table (2). And the average results used pathological control sera results CV (imprecision )22%, Variation (inaccuracy) 12.7% and total absolute errors 53.6% table (3), finally the quality control results of all enzymes are poor results due to lack of staff training.



**Figure (3):** Quality improvement processes adoption in all Laboratories

#### Abdalla Eltoum Ali et al: Asian Journal of Biomedical and Pharmaceutical Sciences; 4(40) 2014,18-25.

	Tests	Target Value	Mean	SD	CV% (Imprecision)	Variation % (Inaccuracy)	Total Error %	Total Absolute Error%
1	Glucose	117 mg/dl	115 mg/dl	22	19.1%	1.71%	33.35%	
2	Urea	42 mg/dl	57 mg/dl	10.8	18.9	35.7%	57.48%	
3	Creatinine	1.35 mg/dl	1.3 mg/dl	0.385	29.6%	3.7%	52.64%	
4	Sodium	144 mmol/L	141 mmol/L	6.15	4.36%	2.1%	9.29%	
5	Potassium	4.7 mmol/L	4.7 mmol/L	0.78	16.6%	0.0%	16.59%	
6	Calcium	9.63 mg/dl	8.7 mg/dl	0.19	2.18%	9.7%	13.89%	
7	Phosphate	5.3mg/dl	5.2 mg/dl	0.57	11%	1.9%	20.07%	
8	Uric acid	5.0 mg/dl	4.5 mg/dl	1.25	27.8%	10%	46.98%	
9	Cholesterol	168 mg/dl	160 mg/dl	33	20.6%	4.8%	39.03%	
10	Triglyceride	153 mg/dl	152 mg/dl	32.6	21.4%	0.65%	54.44%	
11	Albumin	3.32 gm/dl	3.5 gm/dl	0.48	13.7%	5.4%	28.30%	
12	Bilirubin	1.0 mg/dl	1.2 mg/dl	0.41	34.2%	20%	73.03%	
13	Alk. Ph	194 UI/L	179 IU/L	88	49.1%	7.7%	89.38%	
14	AST	38.3 UI/L	30 UI/L	22.66	75.5%	21.7%	(152.2)%	
15	ALT	36.8 UI/L	25.6 UI/L	20.6	80.4%	30.4%	(176.4) %	
	Average	-	-		28.29%	10.4%	-	57.53%

Table:(2) Laboratories Quality control results of used normal control sera

	Tests	Target Value	Mean	SD	CV % (Imprecision)	Variation % (Inaccuracy)	Total Error %	Total Absolute Error%
1	Glucose	249 mg/dl	233 mg/dl	36	15.5%	6.4%	32.43%	
2	Urea	145 mg/dl	134 mg/dl	25	18.6%	7.6%	38.89%	
3	Creatinine	3.7 mg/dl	4.3 mg/dl	1.05	24.6%	16.2%	54.45%	
4	Sodium	153 mmol/L	148 mmol/L	7.6	5.1%	3.3%	11.78%	
5	Potassium	7.3 mmol/L	6.4 mmol/L	0.74	11.65%	12.3%	33.28%	
6	Calcium	15.6 mg/dl	13.1 mg/dl	1.82	13.9%	16%	42.01%	
7	Phosphate	9.5 mg/dl	8.6 mg/dl	1.15	13.4%	9.5%	32.57%	
8	Uric acid	11.2 mg/dl	11.3 mg/dl	2.26	20.1%	0.9%	33.1%	
9	Cholesterol	266 mg/dl	252 mg/dl	31.3	12.4%	5.3%	26.01%	
10	Triglyceride	235 mg/dl	239 mg/dl	43.2	18.1%	1.7%	31.53%	
11	Albumin	4.71gm/dl	4.7 gm/dl	0.5	10.6%	0.2%	17.7%	
12	Bilirubin	4.6 mg/dl	4.8 mg/dl	1.09	22.7%	4.3%	41.61%	
13	Alk. Ph	407 UI/L	312 UI/L	129	41.34%	23.3%	98.6%	
14	AST	174 UI/L	101 UI/L	51.3	50.8%	42.0%	(156)%	
15	ALT	123 UI/L	72 UI/L	36.6	50.8%	41.5%	(154.6)%	
	Average	-	-	-	22%	12.7%	-	53.6%

Table: (3) laboratories Quality control results used Pathological control sera

#### DISCUSSION

Sudan does not have a national laboratory body for medical laboratories only accreditation Khartoum state give license certificate for provide sectors on local laboratories standards the importance of developing minimal national quality standards for health laboratories, which should be mandatorily followed by all laboratories becomes very important Achieving international standards could then follow on an optional and voluntary basis see table(1) most of laboratories in this study lack for implantation of TMQ. ISO15189 will be an important template for assessing recognizing the competence of medical and laboratories in their technical capacity and the effective quality management of a professional service and its staff--with or without the aim of accreditation. (19, 20)

Previous study revealed in Malaysia the establishment of a National Accreditation Standard for medical testing laboratories based on ISO 15189, and the passing of the Pathology Laboratory Act in Parliament in mid-2007. The Pathology Laboratory Act 2007 seeks to ensure that the pathology laboratory is accountable to the public, meets required standards of practice, participates in Quality Assurance programmes, is run by qualified staff, complies with safety requirements and is subject to continuous audit. <sup>(21)</sup>

The establishment of a formalized system to improve public medical laboratories throughout the WHO-AFRO Laboratory Accreditation Program A "step-wise" approach to quality improvement in Africa, Laboratories that demonstrate outstanding performance in the WHO-AFRO process will be strongly encouraged to enrol in an established SO 15189 accreditation scheme<sup>(14)</sup>, most of the laboratories in this study below than three stars according the WHO-AFRO Laboratory Accreditation Program A " step-wise" .

Previous study shown the more recent surveys on errors in laboratory medicine conclude that in the delivery of laboratory testing, mistakes occur more frequently before (pre-analytical) and after (postanalytical) the test has been performed, preanalytic performance indicators has not been universally defined A suitable approach is to develop a systsem based on representative preanalytic performance measures and on criteria for specimen acceptability In our experience, implementation of a systematic errortracking system in daily practice has provided meaningful information on the local preanalytical processes more susceptible to errors, providing an ideal foundation for efficient feedback and enabling evaluation of specific responsibilities. <sup>(22,23,24)</sup>

Other study revealed in the preanalytical phase of clinical chemistry analyses, many sources may contribute to the uncertainty of the result. <sup>(25)</sup>

Laboratory errors occur in the preanalytical phase of testing. In view of the paucity of studies examining preanalytical errors, we evaluated our laboratory request forms for the frequency and impact of incomplete data.<sup>(26)</sup>

Also other study showed most errors are due to preanalytical factors (46-68.2% of total errors), while a high error rate (18.5-47% of total errors) has also been found in the post-analytical phase. (27)

Different study showed the rates of analytical errors in clinical laboratories, and currently available evidence demonstrates that the pre- and post-analytical steps of the total testing process are more error-prone than the analytical phase. <sup>(28)</sup>

I disagree the study showed 41% were observed in the preanalytical phase of testing, 55% in the post analytical phase, and only 4% in the analytical phase <sup>(29)</sup>, the distribution of errors throughout the laboratory working process: most occurred in the pre- or post analytical phases, whereas a minority (13–32% according to the studies occurred in the analytical portion.<sup>(30,31)</sup>

In this study I agree that most of errors is preanalytical errors  $.^{(32,33)}$  see figure(2).

Although increased automation, advanced analytical techniques and sophisticated information technology have greatly improved the performance and quality in medical laboratory testing, several studies show that significant amounts of errors occur.<sup>(34,35)</sup>

No quality system will continue to be maintained or to develop without regular testing by the use of audit techniques. It has been stated that "You get what you inspect not what you expect!". As work becomes more demanding it gets more difficult to keep track of all activities within the laboratory External or internal quality audit helps prevent a drop in good laboratory practice and through regular review, provides a better understanding of the day to day problems which occur in the laboratory and participated laboratories in this study need to be I established and improvement the system of audit see basis in figure(3).

The external quality assessment (EQA)' has been recommended by WHO consultative meeting in 1980.,In Thailand EQA newsletters, and yearly summer-time seminar and training prove to be the essential education tools promoting both laboratory quality and standard intensively. <sup>(36)</sup>

The participation in EQA scheme has gained in importance with publication of laboratory accreditation standard ISO/ICE 17026 and ISO 15189 according to ISO/IC.E 17025 article 5.9, ISO 15189 states in 5.6.4 laboratories are required to ensure the quality of their results by interlaboratory comparison or Proficiency test programs. <sup>(37, 38, 39)</sup>

The findings of the study in Lebanon and particularly the improvement in laboratory performance observed during the study period, highlight the importance of establishing the Lebanese External Quality Assessment Scheme, and justify further efforts to expand and strengthen this scheme. <sup>(40)</sup>

External quality control EQC programmes are organised on a regional, national or international level and are concerned with the comparability of test results, EQC is a retrospective evaluation of quality, in this study most of laboratories had regional and internal quality control but not had national or external quality control see figure(3)

The results of quality control in this study found many variation the best laboratories results are cholesterol, albumin, sodium, triglyceride, phosphate, potassium, glucose, uric acid the acceptable results more than

70% for both control sera for 3 SD see table (2,3)

and Imprecision inaccuracy are performance characteristics, not quality requirements. Performance certainly contributes to quality, but they are not the same thing. A given level of analytical quality can be achieved by different combinations of imprecision and inaccuracy, in this study many factors affect the measuring plasma enzymes and also the lack of training staff these increase the non acceptable laboratories results, the assessment of all laboratories results increase the imprecision CV=25.4% ,and inaccuracy =11.5% and the total absolute error 55.56% and acceptability of the results 72% see table(2,3)

In the developing world there is rarely sufficient infrastructure to maintain long-term operation of modern clinical laboratory instruments. Limited access to service technicians, shortages of skilled personnel, lack of user groups or professional societies for consultation, and lack of funds for reagents and maintenance all contribute to poor long-term sustainability ,Further complicating the establishment of reliable services can be the use of analyzers from multiple manufacturers, which may potentially lead to unharmonized. <sup>(42,43,44,45,46)</sup>

#### **CONCLUSION**

The evaluating hospital laboratories performance on Quality Indicators With international standards scale In this study we conclude that :

The total quality management is slowly gaining popularity in laboratories study, most of laboratories lack to establishment the continues quality improvement programs such as quality audit, external quality control, management of reagents, calibration and quality control material, there is significant different between the implementation the total quality management in laboratory and to obtain reliable and accurate results.

#### **ACKNOWLEDGEMENTS**

The opportunity I was given to do this study at Khartoum State Laboratories greatly helped me to finalize my study. I am grateful to the director of the laboratories, and to all their administration. Special thanks for Dr. Elneel Abdalla {Deputy manger of Laboratories Administration} and Maged Mohamed Ali, {Head of Department of Quality}, for their support and encouragement. And, for technical assistance, in its many ways, my thanks go to Dr. Awadalla Ali, {Manager of Rokin Elmazia Company}.

#### REFERENCES

1.Kenneth D Mc. Clatchey; Clinical laboratory medicine Volume I section I, 2nd ed. Philadelphia USA 2002.

2.Hardwick DF.Morrison J. I. Directing the clinical laboratory. New York: field and Wood.1990-45.

3.Mayura Kusum, Panadda Silva; Quality Standards in Health Laboratories Implementation in Thailand: A Novel Approach, WHO Regional Office for South-East Asia, New Delhi November 2005.

4. Monica Cheesbrought; total quality management of districts Laboratory services, District Laboratory Practice in tropical countries part (1) Edition 2002 U.K PP 1-21.

5. Round D.Feld, Marian Schwabbaver, John D. Oison; Subpart K. Quality control for tests of moderate or high complexity, or both in the clinical laboratory improvement act (CIIA) and the physician's office laboratory: interpretive guidelines: laboratories, health care, university of Lowa, DEC 2000.

6.El Nageh MM, Heuck C, Kallner A, Mayard J. Quality systems for medical laboratories. The World Health Organization (1995). WHO Regional Publications,Eastern Mediterranean Series. ISBN 92-9021-2039.

7. David Burneti; Quality Manger, Understanding Accredition In Laboratory Medicine- -Uk 1996 Pp218-48.

8.Ronald D Feld, Marian Schwabbauer, John D Olson; Regultion subpart P-Quality Assurance for Mederate or high comlexity testing or both, health care University of Lowa, Jan 2001. http://www.vh.org/providers/CME/CLIA/lab,guidelines/p1701 quality html. 9.EL-Nageh M.M, Heuck C.C, Appel W. Vandepitte J, Engbaek K, Gibbs W.N; Basic of Quality Assurance for Intermediate and Peripheral Laboratories, Word Health Organization Regional Office For Eastern Mediterranean 1992, pp 1-68.

10.A. Uldall , Quality Assurance in Clinical Laboratories. An updated supplement to a bibliography, European Journal of Haematology, Volume 45 Issue S53, Pages 22 – 37 , Apr 2009

11.Standards for the Medical Laboratory Clinical Pathology Accreditation (UK) Ltd 45 Rutland Park e-mail: office@cpa-uk.co.uk Version: 2.00 (September 2007).

12.International Organization for Standardization. ISO/IEC 98:1995 Guide to the expression of uncertainty in measurement (GUM). Geneva: International Organization for Standardization; 1995.

13.Gabriele Mallapaty The role of total quality management in raising the service quality O public health laboratories in developing countries WHO November, 1999.

14.Guy-Michel Gershy-Damet , Philip Rotz, David Cross, e tial , Improving the Quality of Laboratory Systems in the African Region , The World Health Organization African Region Laboratory Accreditation Process ,Am J Clin Pathol 2010;134:393-400

15.Levey. S and Jenninings. E. R, Am. J,Clinical Pathology 20, 1059; 1950

16.WHO-Establishment of Quality Systems and Accreditationin Health Laboratories Report of an Intercountry Workshop Thailand, 9-13 October 2006 World Health Organization January 2007.

17.Kayamori Y, Toyofuku M, Hotta T, Fujise M, Egashira S, Kang D.,ISO 15189 accreditation acquisition and the procedure , Rinsho Byori. 2009 Feb; 57(2):146-55. PMID: 19317220 [PubMed - indexed for MEDLINE]

18.Uji Y, Kawashima T, Kuwabara T, Yoshida C, Niimi H, Kitajima I. Effect of ISO15189 accreditation in Clinical Laboratory Center of Toyama University Hospital, Clinical Laboratory Center, Toyama University Hospital, Toyama 930-0194, Japan. Uji@med.utoyama.ac.jp,Rinsho Byori. 2009 Aug;57(8):752-60,PMID.

19.WHO, Quality Standards in Health Laboratories Implementation in Thailand: A Novel Approach WHO Regional Office for South-East Asia New Delhi November 2005.

20.G. Guthrie, CPA assessment – the regional assessors' experience, Journal of Cytopathology ,Volume 18 Issue s1, Pages 11 -11, 2007

21.Kubono K Quality management system in the medical laboratory-ISO15189 and laboratory accreditation Analysis Center for Medical Science, SRL, Inc., Hachioji 192-0031. 2004 Mar; 52(3):274-8. PMID: 15137330 [PubMed-indexed for MEDLINE

22.Looi L.M. The Pathology Laboratory Act 2007 explained. Department of Pathology, Faculty of Medicine, University Malaya Medical Centre, Kuala Lumpur. looilm@ummc.edu.my 2008 Jun; 30(1):1-10.

23.Plebani M. Appropriateness in programs for continuous quality improvement in clinical laboratories. Clin Chim Acta 2003; 333:131-139.

24.Ricos C, Garcia-Victoria M, de la Fuente B. Quality indicators and specifications for the extra-analytical phases in clinical laboratory management. Clin Chem Lab Med 2004; 42:578-582.

25.Wood KE, Nash DB. Mandatory state-based error-reporting systems: current and future prospects. Am J Med Qual 2005; 20:297-303.

26.Marit Rynning1, a, Tore Wentzel-Larsen2 and Bjørn J. Bolann1, 3 A Model for an Uncertainty Budget for Preanalytical Variables in Clinical Chemistry Analyses53: 1343-1348, 2007. First published May 10, 2007; 10.1373/clinchem.2007.086371 (Clinical Chemistry. 2007; 53:1343-1348.) 2007 American Association for Clinical Chemistry, Inc.PMID: 16789419 [PubMed - indexed for MEDLINE123.

27.Nutt L, Zemlin AE. Erasmus RT,Incomplete laboratory request forms: the extent and impact on critical results at a tertiary hospital in South Africa, Division of Chemical Pathology, National Health Laboratory Service (NHLS), Tygerberg Hospital, Stellenbosch University, Parow 7505, South Africa. Anal Bioanal Chem. 2008 Sep; 45(Pt 5):463-6. lnutt@sun.ac.za.

28.Plebani M. Errors in clinical laboratories or errors in laboratory medicine? Department of Laboratory Medicine, University Hospital of Padova and Center of Biomedical Research, Castelfranco Veneto, Italy. mario.plebani@unipd.it Clin.Chem Lab. 2006; 44(6):750-9. PMID: 16729864 [PubMed - indexed for MEDLINE.

29.Plebaine M.,Exploring the iceberg of errors in laboratory medicine Department of Laboratory Medicine, University-Hospital of Padova, Italy Clin Chim Act 2009 Mar 18. PMID: 19302995 [PubMed-as supplied by publisher.

30.Boone DJ, Steindel SD, Herron R, Howanitz PJ, Bachner P, Meier F, et al. Transfusion medicine monitoring practices. Arch Pathol Lab Med 1995; 119:999-1006

31.Pierangelo Bonini1, Mario Plebani3, Ferruccio Ceriotti2 and Francesca Rubboli2 Errors in Laboratory Medicine Clinical Chemistry 48: 691-698, 2002;ClinicalChemistry.2002;48:691-698.)© 2002 American Association for Clinical Chemistry, Inc.

32.Pierangelo Bonini1,2a, Mario Plebani3, Ferruccio Ceriotti2 and Francesca Rubboli2 Errors in Laboratory Medicine total quality management laboratory journal, in Clinical Chemistry , Clinical Chemistry. 48: 691-698, 2002..

33.Mario Plebania and Paolo Carraro , Mistakes in a stat laboratory: types and frequency Cilinical chemistry journal 43: 1348-1351, 1997.

34.Schleicher E, The clinical chemistry laboratory: current status, problems and diagnostic prospects ,Department of Internal Medicine IV, Section for Clinical Chemistry, University of Tübingen, Otfried-Müller-Str. 10, 72076, Tübingen, Germany Anal Bioanal Chem. 2006 Jan;384(1):124-31. Epub 2005 Dec 2... enschlei@med.uni-tuebingen.

35.Giuseppe Lippia, Antonella Bassi, Giorgio Brocco, Martina Montagnana, Gian Luca Salvagno and Gian Cesare Guidi, Preanalytic Error Tracking in a Laboratory Medicine Department: Results of a 1-Year Experience, 2006 American Association for Clinical Chemistry, Clinical Chemistry journal, 2006;52:1442-1443.)

36.Prijavudhi A; Kotivorngsa K. Cotivongsa P, Pvaro U. Thailand intensive external quality assessment schemes as dynamic tools for improving laboratory quality and standard. Department of Clinical Chemistry, Faculty of Medical Technology, Mahidol University, Bangkok 10700, Thailand. 2002; 33 Suppl 2:14-7.

37.ISO/IEC 17025:2005 General requirements for the competence of testing and calibration laboratories. ISO, Geneva.

38.EN/ISO 15189. Quality management in the medical laboratory. ISO, Geneva, (2007).

39.R305-General Requirements: Accreditation of ISO 15189 Medical Testing Laboratories May 2007.

40.Hallak G. The Lebanese External Quality Assessment Scheme for laboratories: was it worth establishing? LEQAS, Laboratoires St Elie, Centre Michel Aboujaoudé, Antelias, Lebanon. gh257@hotmail.com 2005 Jan-Mar;53(1):9-15

41.Heuck CC, Deom A. Health care in the developing world: need for appropriate laboratory technology. Clin Chem 1991; 37:490-496.

42.Willis RC. Challenges for clinical diagnostic devices. Analytical chemistry and developing nations. Challenges for clinical diagnostic devices. Lack of healthcare personnel, few reagents, no follow-up visits. Can technology find a way around these problems?. Anal Chem 2006;78:5261-5265.

43.Sanmartín C. Epidemiological experiences in over-developed sub-countries. Am J Trop Med Hyg 1973; 22:291-295.

44.Seaton B, Ali A. Simplified manual high performance clinical chemistry methods for developing countries. Med Lab Sci 1984; 41:327-336.

45.World Health Organization. Health laboratory services in support of primary health care in developing countries 1994 WHO Regional Office for South-East Asia New Delhi. Regional Publication, SEARD, #24. 46.Ladenson JH, Scott MG, Klarkowski D, Seyoum M. Use of a major medical center clinical laboratory as a reference laboratory for a developing country: ordering patterns help set laboratory priorities. Clin Chem 2003; 49:162-166.