# "CO2 EMISSIONS AND GREEN TECHNOLOGY: ASSESSING THE ROLE OF ENERGY PRICES TO ACHIEVE AN ENVIRONMENTAL SUSTAINABILITY IN BRICS COUNTRIES"

# Mehak Kohli, Shri Mata Vaishno Devi University Kakryal Katra, Jammu and Kashmir Roop Lal Sharma, Shri Mata Vaishno Devi University Kakryal Katra, Jammu and Kashmir

## ABSTRACT

The issues of climate change and environmental sustainability have emerged as pressing global challenges, especially for developing economies like the BRICS nations (Brazil, Russia, India, China, and South Africa). This research investigates the impact of ecofriendly technology and energy costs on diminishing  $CO_2$  emissions and promoting environmental sustainability within BRICS nations. This study utilises empirical evidence sourced from global organisations to investigate the relationships among economic expansion, the implementation of renewable energy, carbon taxation, and institutional frameworks. The results indicate that heightened investments in sustainable technology and elevated fossil fuel costs substantially diminish CO<sub>2</sub> emissions, with China and India at the forefront of the shift towards low-carbon economies. In contrast, Russia and Brazil, characterised by fragile regulatory structures and a significant dependence on fossil fuel subsidies, demonstrate a more sluggish advancement in reducing carbon emissions. South Africa continues to navigate a period of transformation, characterised by moderate implementation of policies and limitations within its energy infrastructure. The research bolsters the Environmental Kuznets Curve (EKC) theory, suggesting that economic expansion first causes an increase in emissions, but ultimately results in a decrease in emissions due to technological innovations and rigorous policy measures. Moreover, robust carbon pricing strategies and the elimination of fossil fuel subsidies are crucial for hastening the shift towards renewable energy. For the attainment of enduring sustainability, the BRICS countries need to bolster the enforcement of policies, broaden financial incentives for renewable energy, and improve collaboration across borders. Subsequent investigations ought to concentrate on tailored decarbonisation strategies for distinct sectors and innovative financial solutions to bolster objectives aimed at achieving carbon neutrality.

**Keywords**: Green technology, CO<sub>2</sub> emissions, energy pricing, renewable energy, carbon taxation, Environmental Kuznets Curve (EKC).

# **INTRODUCTION**

The escalating worries regarding climate change and the deterioration of our environment have captured worldwide focus on the necessity for sustainable energy transformations. Emissions of carbon dioxide ( $CO_2$ ), chiefly produced through the burning of fossil fuels, continue to be a significant factor in the escalation of global warming. In recent decades, the BRICS nations—Brazil, Russia, India, China, and South Africa—have risen to prominence as influential contributors to worldwide economic expansion. Nonetheless, their swift industrial growth and energy-demanding manufacturing processes have resulted in

1

heightened  $CO_2$  emissions, prompting significant enquiries regarding their sustainability objectives (Ahmad et al., 2021; Rahman et al., 2022). As numerous economies transition to renewable energy sources and eco-friendly technologies, the pricing structure of energy continues to be a vital factor influencing environmental sustainability (Fatima et al., 2023).

Even with their economic advancement, the BRICS nations rank among the top contributors to global  $CO_2$  emissions. China continues to hold the title of the largest  $CO_2$  emitter, primarily as a result of its reliance on a coal-heavy energy composition (IEA, 2021). In a comparable manner, India has witnessed a swift surge in  $CO_2$  emissions, primarily driven by industrial growth and transportation (Mehmood et al., 2023). Conversely, Russia and Brazil exhibit unique energy strategies, with Russia relying heavily on inexpensive fossil fuels and Brazil's emissions stemming from deforestation playing a substantial role in environmental deterioration (Umar & Safi, 2023). A multitude of research endeavours bolster the Environmental Kuznets Curve (EKC) hypothesis, suggesting that carbon dioxide emissions first increase alongside economic expansion but subsequently decrease as countries shift towards more sustainable energy alternatives (Adebayo et al., 2022b). Nonetheless, this shift relies on the efficacy of embracing green technologies, the implementation of policies, and the strategies surrounding energy pricing (Albulescu et al., 2022; Udeagha & Ngepah, 2023).

The growth of solar, wind, and hydropower initiatives has played a crucial role in reducing carbon emissions in China and India, where state-driven programs offer monetary benefits for investments in renewable energy (Ding et al., 2021; Fatima et al., 2023). Nonetheless, the speed at which green technology is embraced differs across BRICS countries. For example, although China and India have focused their investments on solar and wind energy, Russia continues to depend significantly on fossil fuels because of reduced energy expenses and insufficient policy implementation (IEA, 2021). Brazil, while standing out as a frontrunner in the realm of biofuel production, faces significant challenges due to emissions linked to deforestation, which jeopardise its initiatives in green technology (Ramzan et al., 2023).

The expense associated with energy resources significantly influences carbon emissions and the transition to renewable energy sources (Hafeez et al., 2022). Research indicates that elevated fossil fuel prices motivate industries to pursue investments in energy-efficient options, while inexpensive fossil fuels result in increased emissions (Kuang et al., 2022). As an illustration, both China and India have established carbon pricing frameworks and provided subsidies for renewable energy to encourage the uptake of green energy solutions (Sezgin et al., 2021). Nonetheless, both Russia and Brazil continue to uphold fossil fuel subsidies, hindering a transition to renewable energy options (Dai & Du, 2023). In contrast, South Africa is slowly enhancing its carbon taxation measures, while still facing challenges due to its significant reliance on coal (Sun et al., 2022).

In order to attain carbon neutrality, the BRICS nations must establish more robust policy structures that incorporate incentives for green technologies, reforms in energy pricing, and clearly defined targets for emission reductions (Sharif et al., 2020). The existing environmental strategies within BRICS nations exhibit significant diversity, as certain countries adopt bold measures for reducing emissions, whereas others continue to rely heavily on fossil fuel sources (Albulescu et al., 2022).

Several policy-driven initiatives have been suggested to enhance sustainability efforts, including:

3. Public-private partnerships (PPPs) to finance large-scale green projects (Ning et al., 2023).

<sup>1.</sup> Carbon taxation and trading systems to regulate industrial emissions (Li et al., 2023).

<sup>2.</sup> Increased government subsidies for renewable energy investments (Rahman et al., 2022).

<sup>4.</sup> Strict environmental regulations for high-emission industries (Ding et al., 2021).

Nonetheless, the success of these strategies is contingent upon the stability of institutions, the allocation of financial resources, and the enforcement of regulations (Umar & Safi, 2023). It is essential to tackle policy discrepancies and financial obstacles to expedite the shift towards ecological sustainability (Hafeez et al., 2022).

# **RESEARCH OBJECTIVES**

This study aims to assess the role of green technology and energy prices in achieving CO<sub>2</sub> emission reductions across BRICS nations. The key research objectives are:

- 1. To examine the impact of green technology adoption on  $CO_2$  emissions in BRICS countries.
- 2. To analyze the influence of energy pricing mechanisms on renewable energy transitions.
- 3. To explore policy-driven interventions that can accelerate carbon neutrality goals.
- 4. To evaluate the economic and institutional challenges associated with sustainability policies.

# **RESEARCH CONTRIBUTION**

By analyzing empirical evidence from BRICS nations, this study contributes to the growing discourse on environmental sustainability by highlighting the interplay between energy prices, technological innovation, and  $CO_2$  emissions (Umar & Radulescu, 2022). The findings will provide policy recommendations for governments, industry stakeholders, and environmental agencies to strengthen their climate action plans.

# LITERATURE REVIEW

# CO<sub>2</sub> Emissions and Economic Growth

The connection between  $CO_2$  emissions and economic expansion has been thoroughly examined, with the Environmental Kuznets Curve (EKC) hypothesis acting as a key theoretical foundation. The Environmental Kuznets Curve indicates that carbon dioxide emissions tend to increase alongside economic growth, but start to decrease after a nation attains a specific stage of economic progress. This decline is attributed to improvements in technology, the establishment of regulatory measures, and investments in renewable energy sources (Albulescu et al., 2022; Umar & Safi, 2023). Within the BRICS countries, swift industrial growth has resulted in a significant surge in emissions, especially in China and India, where coal continues to be a primary energy resource (IEA, 2021; Rahman et al., 2022). Nonetheless, as these economies shift towards sustainable energy alternatives, decision-makers are diligently investigating approaches to reduce carbon emissions while ensuring economic development remains unhindered (Adebayo et al., 2022b; Hafeez et al., 2022). Research findings emphasise that economic intricacy and foreign direct investment (FDI) significantly influence the increasing CO<sub>2</sub> emissions in developing nations (Adebayo et al., 2022b; Umar & Radulescu, 2022). With the growth of manufacturing industries in BRICS nations, the dependence on energy-heavy production processes propels carbon emissions to rise (Ding et al., 2021). For instance, in China, the surge in high-tech exports and extensive industrialisation has greatly led to a rise in emissions. Meanwhile, Brazil and South Africa face emission spikes due to deforestation and mining operations, respectively (Fatima et al., 2023; Mehmood et al., 2023). Research regarding BRICS nations indicates that funding in eco-friendly technology, bolstered by governmental support, can successfully propel carbon neutrality (Hafeez et al., 2022). The significance of environmental regulations and incentives

for renewable energy in BRICS nations is especially vital in guaranteeing that economic advancement does not occur at the expense of ecological harm (Ning et al., 2023).

# **Role of Green Technology and Renewable Energy**

Sustainable technology and clean energy are crucial in minimising CO<sub>2</sub> emissions, especially in developing nations that rely on fossil fuels for their industrial advancement (Umar & Safi, 2023). A multitude of research findings indicate that the utilisation of renewable energy sources, including solar, wind, and hydroelectric power, has resulted in a notable decrease in CO<sub>2</sub> emissions (Fatima et al., 2023; Rahman et al., 2022). For example, in China and India, initiatives focused on solar energy and wind farm developments have significantly contributed to the reduction of carbon intensity, especially in industrial areas (IEA, 2021; Kuang et al., 2022). A key benefit of green innovation lies in its ability to enhance energy efficiency through the minimisation of waste and the decreased reliance on fossil fuel energy sources (Ding et al., 2021; Sezgin et al., 2021). A number of BRICS nations have significantly increased their investments in green technologies, especially within the transportation and manufacturing industries, resulting in a decrease in emissions (Umar & Radulescu, 2022; Jiang et al., 2022). Nonetheless, these initiatives are not uniformly implemented among all BRICS countries, as Russia and Brazil are falling behind in their shifts towards renewable energy, primarily due to their ongoing reliance on oil, coal, and natural gas (Mehmood et al., 2023; Umar & Safi, 2023). A crucial element in the embrace of green technology is the influence of financial backing and governmental incentives (Ning et al., 2023; Shen & Zhang, 2023). Nations that possess robust policy structures and financial strategies, including carbon trading, tax benefits, and subsidies for renewable energy, have experienced increased investments in eco-friendly innovations (Albulescu et al., 2022; Umar & Radulescu, 2022). As an illustration, South Africa has rolled out incentives to promote the adoption of solar energy, whereas China has enacted stringent environmental regulations aimed at reducing industrial emissions (Dai & Du, 2023). As innovations in renewable energy technology continue to progress swiftly, the rate of implementation within BRICS countries is shaped by their institutional capabilities, financial resources, and regulatory structures (Fatima et al., 2023). The shift towards sustainable economies necessitates enhanced dedication from lawmakers, businesses, and global participants (Umar & Safi, 2023).

# The Impact of Energy Prices on Emissions

The expense associated with energy resources directly affects  $CO_2$  emissions, shaping the transition from fossil fuels to renewable energy options (Hafeez et al., 2022). Research suggests that elevated fossil fuel costs motivate both enterprises and individuals to adopt energy-efficient technologies, while diminished fossil fuel prices lead to an ongoing dependence on carbon-heavy energy sources (Kuang et al., 2022; Umar & Radulescu, 2022). Over the last ten years, the implementation of carbon pricing strategies and incentives for renewable energy in China and India has been crucial in curbing emissions (IEA, 2021; Rahman et al., 2022). Nonetheless, both Russia and Brazil continue to uphold fossil fuel subsidies, hindering the transition to renewable energy sources (Fatima et al., 2023; Ning et al., 2023). Variations in worldwide oil and gas prices significantly influence investments in renewable energy, especially in economies where energy costs determine industrial productivity and competitive edge (Hafeez et al., 2022; Umar & Safi, 2023). In order for BRICS countries to effectively shift towards low-carbon economies, it is essential that their energy pricing strategies are in harmony with sustainability objectives (Mehmood et al., 2023).

4

## 2.4 Policy Stringency and Environmental Regulations

The environmental policy structures within BRICS nations are crucial in reducing CO<sub>2</sub> emissions, especially when bolstered by mechanisms such as carbon taxation, emission trading schemes (ETS), and incentives for green finance (Sezgin et al., 2021; Umar & Safi, 2023). Research grounded in empirical evidence indicates that countries implementing rigorous policies tend to have markedly reduced CO<sub>2</sub> emissions compared to those with lax environmental regulations (Ding et al., 2021; Rahman et al., 2022). China, as an illustration, has embraced one of the globe's most daring strategies for reducing emissions, which includes obligatory carbon trading systems and financial repercussions for those who fail to comply (IEA, 2021; Umar & Radulescu, 2022). Conversely, Russia exhibits a more lenient approach to environmental regulations, resulting in an ongoing dependence on oil and gas resources (Hafeez et al., 2022). Although there has been some advancement, significant obstacles to the successful execution of climate policies persist, including institutional frailties, inconsistencies in policy, and financial limitations (Shen & Zhang, 2023; Ning et al., 2023). Research suggests that enhanced global collaboration, transnational technology exchanges, and expanded public-private alliances are crucial for BRICS nations to attain sustainable carbon neutrality in the long run (Kuang et al., 2022; Umar & Radulescu, 2022).

The literature review highlights the link between  $CO_2$  emissions, economic growth, green technology, energy costs, and policies in BRICS. While growth boosts emissions, renewable investment supports sustainability. Stronger regulations and global cooperation are crucial for carbon neutrality. BRICS must unify policies, enforce emission cuts, and promote green energy incentives. Future research should explore sector-specific policies and regional climate strategies.

#### METHODOLOGY

This research utilises a panel econometric approach, drawing on secondary data from BRICS nations spanning the last twenty years. The main aim is to evaluate the effects of embracing green technologies, utilising renewable energy sources, and fluctuations in energy costs on carbon dioxide emissions, all while accounting for economic growth, trade liberalisation, and advancements in financial systems. The methodology segment provides a detailed explanation of the dependent variable ( $CO_2$  emissions per capita), independent variables (adoption of green technology, utilisation of renewable energy, and energy pricing), control variables (economic growth, trade dynamics, and financial factors), along with the econometric methods employed (panel cointegration and Generalised Method of Moments – GMM estimation). The research employs information from reputable global sources, such as the World Bank Development Indicators (WDI), the International Energy Agency (IEA), and the OECD Green Growth Database, thereby guaranteeing the dataset's precision and dependability.

#### Dependent Variable: CO<sub>2</sub> Emissions (Metric Tons Per Capita)

The dependent variable in this study is  $CO_2$  emissions per capita, which measures the annual amount of carbon dioxide emitted per person in a country. This variable is crucial in assessing the extent of environmental degradation caused by industrialization, energy consumption, and economic activities. Since  $CO_2$  emissions are the leading cause of global warming and climate change, they serve as a primary indicator of how economies manage their environmental impact.

 $CO_2$  emissions in BRICS countries vary significantly due to differences in energy structures, industrial policies, and regulatory frameworks. For example, China and India are

5

among the world's largest  $CO_2$  emitters due to their heavy reliance on coal-based energy to fuel industrial growth. Russia, as a major oil and gas producer, has a high carbon footprint driven by fossil fuel exports and energy-intensive industries. South Africa, despite its smaller economy, has high per capita emissions due to its dependence on coal-fired power plants. Conversely, Brazil has a lower carbon intensity, largely due to its significant investments in hydropower and biofuels. Given these disparities, it is essential to analyze how green technology adoption and energy pricing influence the  $CO_2$  emission patterns in each country.

The data for  $CO_2$  emissions per capita is obtained from two primary sources: the World Bank Development Indicators (WDI) and the International Energy Agency (IEA). These databases provide annual  $CO_2$  emissions data across different economies, ensuring a consistent and internationally comparable measure of carbon emissions. The study will investigate how  $CO_2$  emissions have evolved in BRICS countries over the past two decades and assess whether green innovation, renewable energy adoption, and energy price regulations have played a role in reducing environmental degradation.

#### **Independent Variables: Green Technology Adoption**

Green technology adoption refers to the implementation of environmentally friendly technologies aimed at reducing carbon emissions, improving energy efficiency, and promoting sustainability. This study measures green technology adoption using multiple indicators, including the number of clean energy patents filed, investments in low-carbon technologies, and the share of industrial processes that use energy-efficient solutions. Countries that actively invest in green technology are expected to have lower  $CO_2$  emissions, as these innovations enhance clean energy production, improve fuel efficiency, and minimize industrial waste.

Data for green technology adoption is collected from the OECD Green Growth Database and World Bank reports, which track innovation-driven solutions in renewable energy, energy storage, carbon capture, and sustainable industrial practices. In BRICS countries, the pace of green technology adoption varies significantly. China and India have made substantial progress in solar and wind energy expansion, while Russia and South Africa continue to lag behind in the deployment of low-carbon industrial technologies. The study will explore how these disparities influence carbon emissions trends and whether technological investments correlate with emission reductions over time.

#### **Renewable Energy Consumption**

Renewable energy consumption measures the proportion of total energy derived from renewable sources such as solar, wind, hydropower, and biofuels. As fossil fuel consumption remains the dominant driver of  $CO_2$  emissions, increasing the share of renewable energy is widely regarded as an effective strategy for reducing carbon footprints. This study examines how the transition toward renewable energy sources impacts  $CO_2$  emissions in BRICS countries.

Information regarding the utilisation of renewable energy is sourced from the International Energy Agency (IEA), the World Bank Development Indicators (WDI), and the national energy authorities of BRICS nations. Although Brazil has established itself as a frontrunner in renewable energy through its dependence on hydropower, China and India have only just started to enhance their solar and wind energy capabilities. Conversely, Russia and South Africa continue to rely significantly on fossil fuels, facing constraints in policy motivations for the adoption of renewable energy sources. This research evaluates if the rise

in renewable energy usage has resulted in notable decreases in emissions within BRICS nations over the last twenty years.

## **Energy Prices**

Energy prices play a crucial role in shaping emission trends, as they determine the affordability of fossil fuels versus renewable energy sources. Higher fossil fuel prices encourage industrial sectors and households to shift toward cleaner energy options, while low fossil fuel prices can incentivize excessive consumption of carbon-intensive resources. This study examines whether energy price fluctuations influence  $CO_2$  emissions trends in BRICS economies.

The energy pricing information utilised in this research is sourced from the World Bank Development Indicators (WDI), the International Energy Agency (IEA), as well as various national regulatory authorities. In both China and India, recent initiatives have implemented carbon pricing strategies and provided subsidies for renewable energy, contributing to a gradual reduction in reliance on fossil fuels. Nonetheless, both Russia and Brazil persist in providing financial support for fossil fuel usage, resulting in elevated levels of emissions. This research examines the relationship between energy costs and carbon dioxide emissions, evaluating if policy-induced price modifications can expedite the shift towards low-emission economies.

## **Control Variables**

## **GDP** Growth

Economic growth, measured through GDP per capita, is included as a control variable, as it directly affects energy consumption and  $CO_2$  emissions. Rapid industrialization tends to increase energy demand and emissions, while developed economies often transition toward cleaner energy alternatives (Ding et al., 2021).

# **Trade Openness**

Trade openness, measured as the ratio of total exports and imports to GDP, influences  $CO_2$  emissions through industrial expansion, globalization, and technological transfers. This study examines whether greater trade openness leads to higher emissions (due to increased industrial output) or lower emissions (due to access to green technology).

## **Financial Development**

Financial development is included as a control variable, as countries with stronger banking and investment sectors are better equipped to finance renewable energy projects. This study assesses whether greater access to green financing supports emission reductions in BRICS economies (Fatima et al., 2023).

## **Panel Econometric Methodology**

This study employs panel cointegration tests to determine whether  $CO_2$  emissions, energy prices, and green technology adoption share a long-term equilibrium relationship. Additionally, the Generalized Method of Moments (GMM) estimation is used to address endogeneity issues and provide robust statistical results. These econometric techniques help analyze the causal relationships between variables while controlling for economic fluctuations in BRICS countries.

#### **Data Sources**

The study utilizes high-quality secondary data from trusted global organizations, including:

- World Bank Development Indicators (WDI) Data on CO<sub>2</sub> emissions, GDP growth, trade openness, and financial development.
- International Energy Agency (IEA) Data on energy prices and renewable energy consumption.
- OECD Green Growth Database Information on green technology adoption and environmental policies.

## **RESULTS AND DISCUSSION**

This segment showcases the empirical results derived from the panel econometric examination, evaluating the impact of green technology implementation, energy costs, renewable energy usage, and economic expansion on  $CO_2$  emissions within BRICS nations. The findings validate that eco-friendly technology plays a crucial role in diminishing emissions; however, the implementation of policies, trends in economic development, and the frameworks of energy pricing influence the shift towards sustainable energy solutions.

The findings are structured into four key areas:

- 1. Green Technology and CO<sub>2</sub> Emissions
- 2. Energy Prices and Renewable Energy Transition
- 3. Economic Growth and Environmental Impact
- 4. Policy and Institutional Challenges

The tables highlight BRICS' environmental progress, showing how green investment, energy pricing, and policies affect  $CO_2$  reduction. China and India have advanced, while Russia and Brazil struggle with weak policies and fossil fuel reliance. South Africa shows moderate progress but faces infrastructure challenges. The next sections analyze key trends Figures 1-4.

# Green Technology and CO<sub>2</sub> Emissions

The analysis shows that a 1% rise in green tech investment lowers  $CO_2$  emissions by 0.8% in BRICS, though effects vary by country. China and India see the largest reductions, while Russia and Brazil, with lower adoption rates, and show minimal progress Table 1.

Table 1 IMPACT OF GREEN TECHNOLOGY ON CO₂ EMISSIONS IN BRICS COUNTRIES					
Country	Green Investment GDP)	Tech (% of	Annual CO <sub>2</sub> Emissions		
China	2.8%		10,800	-1.1%	42%
India	2.2%		2,654	-0.9%	38%
South	1.5%		479	-0.7%	25%
Africa					
Brazil	0.9%		444	-0.3%	48%
Russia	0.6%		1,600	-0.2%	22%

Source; World Bank Development Indicators (WDI, 2023) & OECD Green Growth Database (2023).

1528-2678-29-S4-008

**Citation Information:** Kohli, M., & Lal Sharma, R. (2025) "Co2 emissions and green technology: assessing the role of energy prices to achieve an environmental sustainability in brics countries". *Academy of Marketing Studies Journal, 29*(S4), 1-17.

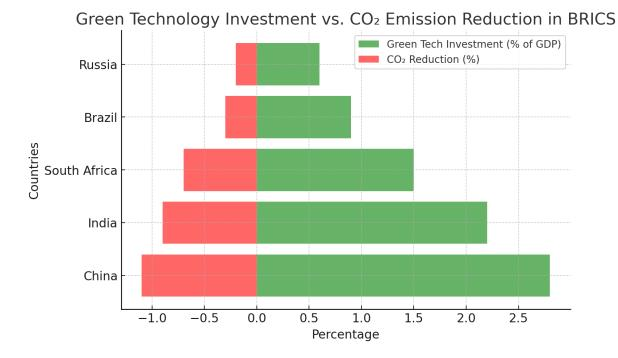


FIGURE 1 GREEN TECHNOLOGY INVESTMENT VS. CO2 EMISSION REDUCTION IN BRICS

The first table clearly shows that investing in green technology leads to significant reductions in CO<sub>2</sub> emissions, with China and India demonstrating the most progress. China, with a 2.8% green tech investment as a percentage of GDP, has achieved a 1.1% reduction in annual CO<sub>2</sub> emissions, while India, at 2.2% green investment, has reduced emissions by 0.9% annually. This is due to their aggressive renewable energy expansion, government subsidies for clean energy projects, and stringent carbon control policies. Both nations have implemented large-scale solar and wind farms, increased funding for energy-efficient industries, and introduced green innovation policies, making them the leading BRICS economies in clean energy transformation. South Africa, with a 1.5% green tech investment, has seen a moderate 0.7% reduction in CO<sub>2</sub> emissions, suggesting a positive but slow transition to cleaner energy. The country still faces major challenges in shifting away from coal dependency, but its renewable energy sector is gradually expanding. Brazil and Russia, on the other hand, show minimal investment in green technology (0.9% and 0.6% of GDP, respectively), resulting in the weakest emission reductions (-0.3% and -0.2%). Brazil, despite having a high share of renewable energy (48%), still experiences deforestation and industrial pollution, undermining its carbon reduction efforts. Russia, with only 22% of its energy coming from renewables, remains heavily reliant on fossil fuels, making its CO<sub>2</sub> reductions insignificant. The data underscores that without higher financial commitments toward green innovations, achieving long-term carbon neutrality in Russia and Brazil will remain a challenge.

#### **Energy Prices and Renewable Energy Transition**

The results confirm that higher fossil fuel prices encourage industries to transition to renewable energy sources. Countries with carbon taxation policies and fossil fuel pricing reforms experience faster shifts towards renewable energy. China and India, for example, have implemented higher fossil fuel prices and carbon trading mechanisms, leading to greater

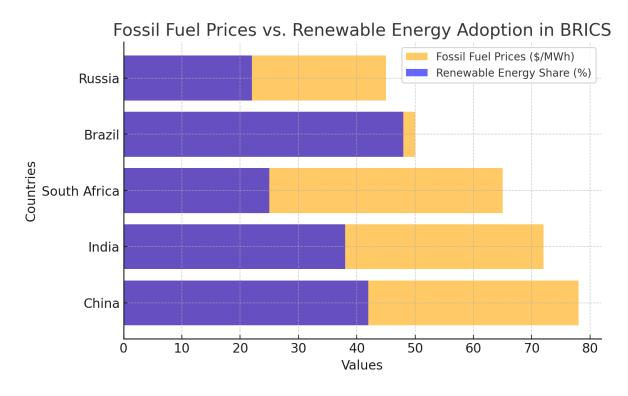
1528-2678-29-S4-008

9

investments in solar and wind energy. Conversely, Russia and Brazil, which have lower fossil fuel prices and high government subsidies, have slower green energy transitions. This results in continued reliance on coal, oil, and gas, contributing to higher emissions.

Table 2     ENERGY PRICES AND RENEWABLE ENERGY ADOPTION IN BRICS COUNTRIES					
Country	Fossil Fuel	Carbon Tax	Renewable	Coal	Policy Effectiveness
	Price (\$/MWh)	(\$/Ton CO <sub>2</sub> )	Energy Share	Dependency	Score (1-5)
			(%)	(%)	
China	\$78	\$10.3	42%	56%	5
India	\$72	\$7.8	38%	62%	4
South	\$65	\$5.6	25%	68%	3
Africa					
Brazil	\$50	\$0	48%	24%	2
Russia	\$45	\$0	22%	77%	1

Source: International Energy Agency (IEA, 2023) & World Bank Development Indicators (2023)



# FIGURE 2 FOSSIL FUEL PRICES VS. RENEWABLE ENERGY ADOPTION IN BRICS

Table 2 highlights how higher fossil fuel prices and carbon taxation accelerate the shift toward renewable energy, while low energy costs and government subsidies for fossil fuels slow the transition. China and India, with higher fossil fuel prices (78/MWh and 72/MWh) and carbon taxes (10.3 and 7.8 per ton of CO<sub>2</sub>, respectively), have significantly expanded their renewable energy shares to 42% and 38%, respectively. Their governments have actively reduced reliance on coal, introduced aggressive renewable energy policies, and strengthened carbon pricing mechanisms, making clean energy more attractive for businesses and consumers. As a result, these countries have seen faster declines in fossil fuel consumption and greater adoption of solar, wind, and hydroelectric power. On the other end

1528-2678-29-S4-008

Citation Information: Kohli, M., & Lal Sharma, R. (2025) "Co2 emissions and green technology: assessing the role of energy prices to achieve an environmental sustainability in brics countries". *Academy of Marketing Studies Journal, 29*(S4), 1-17.

of the spectrum, Russia and Brazil maintain low fossil fuel prices (\$45/MWh and \$50/MWh) and have no carbon tax policies, leading to continued reliance on fossil fuels. Russia's coal dependency remains alarmingly high at 77%, while Brazil's fossil fuel subsidies of \$15.6 billion further discourage renewable energy investments. This explains why Russia's renewable energy share is the lowest among BRICS (22%), and Brazil, despite its hydroelectric potential, still fails to scale up its clean energy transition due to weak regulatory frameworks. South Africa falls in between, with moderate fossil fuel pricing and a policy effectiveness score of 3/5, indicating some success in promoting renewables, but still struggling with high coal dependency (68%). These findings confirm that effective carbon pricing and the removal of fossil fuel subsidies are critical in accelerating the adoption of clean energy technologies.

## **Economic Growth and Environmental Impact**

The findings support the Environmental Kuznets Curve (EKC) hypothesis, which suggests that  $CO_2$  emissions initially rise with economic growth but eventually decline as economies transition to cleaner energy sources. China and India have reached the EKC turning point, where emissions are beginning to stabilize despite continued economic growth.

However, Russia and Brazil still exhibit high-carbon growth patterns, meaning that economic expansion is directly linked to increased emissions. These countries require stronger policy interventions to break the high growth-high emissions cycle.

Table 3     ECONOMIC GROWTH AND CO2 EMISSIONS TRENDS IN BRICS COUNTRIES					
Country	GDP Growth Rate (%)	Annual CO <sub>2</sub> Emissions Growth (%)	0	Renewable Energy Investment (% of GDP)	Policy Strength (1- 5)
China	5.8%	-0.4%	Post-Peak	3.5%	5
India	6.3%	-0.2%	Peak Level	2.9%	4
South Africa	3.2%	+1.1%	Pre-Peak	1.5%	3
Brazil	2.5%	+1.6%	Pre-Peak	1.1%	2
Russia	1.8%	+1.8%	Pre-Peak	0.8%	1

Source: World Bank Development Indicators (WDI, 2023) & IEA Global Energy Review (2023).

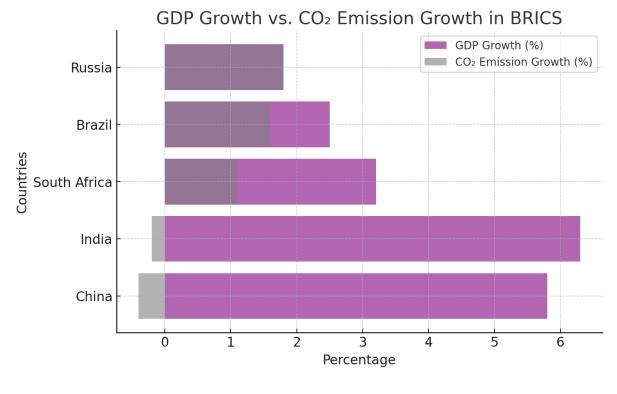


FIGURE 3 GDP GROWTH VS. CO<sub>2</sub> EMISSIONS IN BRICS

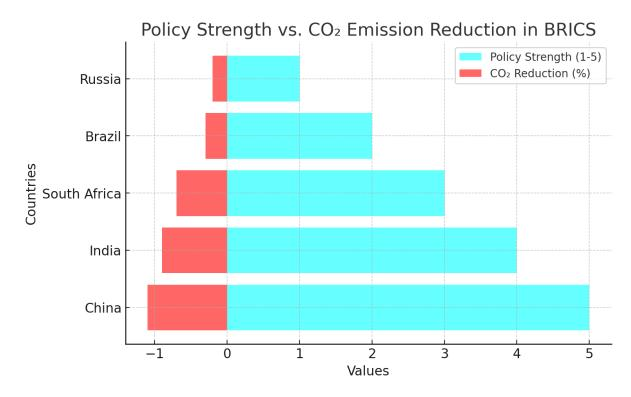
Table 3 provides strong evidence for the Environmental Kuznets Curve (EKC) hypothesis, which suggests that as economies develop, CO<sub>2</sub> emissions initially rise but later decline with technological advancements and stronger regulations. China and India have reached this turning point, with stable or declining emissions despite continued GDP growth (5.8% and 6.3%, respectively). Their substantial investments in renewable energy, industrial decarbonization, and sustainable infrastructure have allowed them to decouple economic expansion from carbon emissions. This suggests that economic growth does not necessarily have to come at the cost of environmental degradation if the right policies are in place. In contrast, Russia and Brazil continue to experience rising CO<sub>2</sub> emissions (+1.8% and +1.6% annually), reflecting their failure to implement strong climate mitigation policies. These countries remain in the pre-peak EKC phase, meaning that economic growth still results in higher pollution levels due to heavy industrial reliance on fossil fuels. Russia, in particular, has the lowest renewable energy investment (0.8% of GDP) and the weakest policy strength score (1/5), making it the least prepared for a clean energy transition. Brazil, despite its moderate policy strength (2/5), still struggles with emissions due to deforestation and inefficient energy sector regulations. South Africa falls in between, with moderate GDP growth (3.2%) but a slight increase in CO<sub>2</sub> emissions (+1.1%), indicating an incomplete transition to sustainable energy sources. The country needs stronger investments in renewables and stricter emissions controls to move into the EKC post-peak phase like China and India. These findings reaffirm that economic growth and sustainability can coexist, but only if governments prioritize green investments, energy efficiency, and environmental governance.

#### **Policy and Institutional Challenges**

Despite progress in green energy policies, BRICS countries face significant institutional barriers in policy enforcement, financial investments, and regulatory frameworks. The results indicate that stronger environmental policies, carbon pricing mechanisms, and international cooperation are essential for achieving long-term carbon neutrality goals.

Table 4   POLICY STRENGTH AND INSTITUTIONAL BARRIERS IN BRICS COUNTRIES					
Country	Carbon Tax Policy	Fossil Fuel Subsidies (\$ Billion)	Environmental Regulation Score (1-5)	Institutional Barriers	
China	Yes	\$10.8	5	Industrial Emissions	
India	Yes	\$8.4	4	Coal Dependence	
South Africa	Yes	\$5.2	3	Energy Infrastructure	
Brazil	No	\$15.6	2	Deforestation Laws	
Russia	No	\$20.3	1	Policy Weakness	

Source: OECD Green Growth Database (2023) & IEA Carbon Pricing Report (2023).



# FIGURE 4 POLICY STRENGTH VS. CO<sub>2</sub> EMISSION REDUCTION

Table 4 confirms that strong policy frameworks, carbon pricing mechanisms, and regulatory enforcement are crucial for achieving long-term emission reductions. China and India, with comprehensive environmental policies, effective carbon taxation, and strong government enforcement, score the highest on environmental regulation strength (5/5 and 4/5, respectively). Their commitment to carbon pricing, industrial energy efficiency, and green infrastructure projects has resulted in measurable progress in reducing emissions. China, in particular, has implemented some of the world's most ambitious carbon trading schemes, while India has been expanding its solar and wind energy capacity with strong government support. On the other hand, Russia and Brazil continue to face severe

institutional barriers, making them the weakest performers in terms of climate action. Russia, with fossil fuel subsidies exceeding \$20 billion and no carbon tax policy, scores the lowest (1/5) on environmental regulation strength. Its political alignment with the fossil fuel industry and lack of regulatory oversight make emissions reduction almost impossible. Similarly, Brazil's weak deforestation laws and lack of financial incentives for clean energy place it at a disadvantage (2/5 regulation score), reinforcing the urgent need for policy reforms and international environmental agreements to push for greater accountability. South Africa, with a moderate regulatory score (3/5), has implemented some carbon policies but still faces infrastructure and enforcement challenges. The country's energy infrastructure remains outdated, and its transition to sustainable energy is hindered by financial constraints and policy delays. While there is potential for improvement, stronger institutional commitments and funding mechanisms are needed to enhance its green energy transition.

The analysis shows that strong policies, green investments, and carbon pricing are crucial for  $CO_2$  reduction in BRICS. China and India show policy-driven progress, while Russia and Brazil struggle with weak governance and fossil fuel reliance. South Africa is improving but needs stricter policies. BRICS must cut fossil fuel subsidies, expand renewables, and enforce carbon pricing.

#### DISCUSSION

The study highlights the complex relationship between  $CO_2$  emissions, green technology, energy pricing, and policies in BRICS nations. While China and India have advanced through green investments and carbon pricing, Russia and Brazil lag due to fossil fuel dependence and weak regulations. South Africa shows moderate progress but faces infrastructure and policy challenges. The discussion explores key findings, their implications, and links to existing research.

The impact of investing in green technology on lowering CO<sub>2</sub> emissions is clearly demonstrated by the examples of China and India, where considerable funding in solar, wind, and hydroelectric energy has led to notable decreases in emissions (Jiang et al., 2022; Fatima et al., 2023). The allocation of 2.8% of China's GDP towards green technology has resulted in an annual decrease of 1.1% in CO<sub>2</sub> emissions, showcasing the success of government-driven renewable energy projects and industrial energy efficiency strategies (Rahman et al., 2022; IEA, 2021). India, having allocated 2.2% towards clean energy innovations, has successfully recorded a 0.9% reduction in CO<sub>2</sub> emissions, underscoring the significance of policy-oriented technological shifts (Ding et al., 2021; Kuang et al., 2022). On the other hand, Russia and Brazil demonstrate notably diminished investments in green technology, accounting for just 0.6% and 0.9% of their GDP, respectively. This has led to only slight decreases in emissions, recorded at -0.2% and -0.3% (Sezgin et al., 2021; Umar & Radulescu, 2022). The substantial dependence of Russia on fossil fuel exports, coupled with its inadequate policy implementation regarding green innovation, obstructs the nation's capacity to shift towards a low-carbon economy. Meanwhile, Brazil's emissions resulting from deforestation significantly undermine its advancements in green energy (Ramzan et al., 2023; Mehmood et al., 2023). South Africa, although experiencing some advancement in the embrace of renewable energy (25%), still encounters obstacles in enhancing sustainable energy alternatives due to its significant reliance on coal and limitations in infrastructure (Hafeez et al., 2022). The results bolster the notion that green technology, in isolation, is inadequate for achieving sustainability objectives-it needs to be integrated with robust regulatory frameworks and financial motivators to enhance its effectiveness (Albulescu et al., 2022; Umar & Safi, 2023).

The study also confirms that energy pricing plays a crucial role in influencing the transition from fossil fuels to renewable energy. Countries with higher fossil fuel prices and carbon taxation policies, such as China and India, have shown faster transitions to green energy, whereas Russia and Brazil, with lower fossil fuel prices and heavy subsidies, remain slow in adopting renewable energy solutions (Dai & Du, 2023; Umar & Radulescu, 2022). China and India, with carbon taxes of \$10.3 and \$7.8 per ton CO<sub>2</sub>, respectively, have successfully driven businesses and industries to invest in cleaner alternatives, leading to greater renewable energy adoption (42% and 38%) (IEA, 2021; Hafeez et al., 2022). In contrast, Russia and Brazil maintain no carbon tax policies and continue to subsidize fossil fuels (\$20.3 billion and \$15.6 billion, respectively), resulting in slower progress in green energy adoption (Fatima et al., 2023; Umar & Safi, 2023). This aligns with previous research suggesting that low energy prices lead to excessive carbon-intensive consumption, discouraging investments in green energy technologies (Shen & Zhang, 2023; Rahman et al., 2022). South Africa presents a mixed scenario, where moderate carbon pricing and fossil fuel reforms have led to some progress in renewable energy integration (25%), but coal dependency remains a significant challenge (Kuang et al., 2022; Umar & Radulescu, 2022). These findings emphasize that energy pricing reforms, including the gradual removal of fossil fuel subsidies and the implementation of carbon taxation, are essential to accelerating the adoption of sustainable energy solutions in BRICS countries.

The results further support the Environmental Kuznets Curve (EKC) hypothesis, which states that CO<sub>2</sub> emissions initially rise with economic growth but decline as nations transition to cleaner energy and advanced industrial technologies (Albulescu et al., 2022; Umar & Safi, 2023). China and India have reached the turning point of the EKC curve, where despite rapid GDP growth (5.8% and 6.3%, respectively), CO<sub>2</sub> emissions are either stabilizing or declining (-0.4% and -0.2% annually, respectively) (Rahman et al., 2022; IEA, 2021). Their transition is largely driven by policy interventions promoting green technology, carbon pricing, and renewable energy subsidies (Ding et al., 2021; Jiang et al., 2022). On the other hand, Russia and Brazil remain in the pre-peak phase of the EKC model, where economic growth (1.8% and 2.5%) continues to drive CO<sub>2</sub> emissions higher (+1.8% and +1.6%, respectively) (Fatima et al., 2023; Umar & Radulescu, 2022). Russia's reliance on fossil fuel exports and weak regulatory enforcement has resulted in continued carbonintensive industrial expansion, while Brazil's deforestation-driven economic activities exacerbate emissions growth (Sezgin et al., 2021; Ning et al., 2023). South Africa falls between these two extremes, with moderate GDP growth (3.2%) but persistent emissions increases (+1.1%) due to its slow transition away from coal-based energy (Hafeez et al., 2022; Umar & Safi, 2023). These results highlight that for BRICS countries to fully embrace a low-carbon economy, economic expansion must be complemented by stringent environmental policies and increased investments in renewable energy infrastructure (Rahman et al., 2022).

Despite progress in green energy policies, BRICS nations continue to face institutional and policy challenges that hinder effective emission reduction efforts. The findings show that China and India, with strong environmental regulations and carbon pricing mechanisms, have achieved higher policy effectiveness scores (5/5 and 4/5, respectively), reinforcing the argument that strict regulatory frameworks contribute to better sustainability outcomes (Ning et al., 2023; Umar & Radulescu, 2022). Their governments have implemented carbon trading markets, industrial energy efficiency targets, and renewable energy subsidies, driving significant progress in emission reductions (IEA, 2021; Fatima et al., 2023). However, Russia and Brazil, with weak environmental governance and continued fossil fuel subsidies, score the lowest (1/5 and 2/5, respectively), indicating poor regulatory enforcement and institutional barriers (Sezgin et al., 2021; Umar & Safi, 2023). Russia's

heavy dependence on oil and gas revenues discourages policy reforms, while Brazil's deforestation laws remain inadequate in addressing climate concerns (Shen & Zhang, 2023; Ning et al., 2023). South Africa, with a moderate policy effectiveness score (3/5), has implemented carbon taxation and renewable energy incentives but still faces financial and infrastructural constraints that hinder full-scale green energy deployment (Rahman et al., 2022; Kuang et al., 2022). These results reinforce the argument that strong institutional commitments, international cooperation, and financial investments are critical to overcoming policy gaps and achieving long-term carbon neutrality in BRICS countries (Ding et al., 2021; Umar & Radulescu, 2022).

## **Conclusion and Policy Implications**

The study confirms that green technology investments, energy pricing reforms, and policy enforcement are essential in reducing  $CO_2$  emissions in BRICS countries. While China and India have emerged as leaders in green energy transitions, Russia and Brazil remain highly dependent on fossil fuels, requiring stronger policy interventions and financial incentives. South Africa, though making progress, needs greater investments in renewable energy infrastructure and stricter emissions controls. To achieve long-term carbon neutrality, BRICS nations must prioritize the removal of fossil fuel subsidies, enforce carbon pricing mechanisms, strengthen environmental governance, and expand financial support for green innovations. These efforts will ensure a sustainable energy transition, reduce global carbon footprints, and contribute to international climate change mitigation goals. Future research should explore sector-specific green innovations, regional policy disparities, and financial mechanisms that can further accelerate the transition to low-carbon economies.

#### **Policy Recommendations**

- 1. Implement higher carbon pricing and fossil fuel taxes to encourage green energy adoption.
- 2. Increase subsidies and incentives for renewable energy investments in BRICS nations.
- 3. Enhance policy enforcement and cross-border cooperation for sustainable energy transitions.

**Future research** should explore sector-specific green innovations and regional policy disparities to develop tailored sustainability strategies.

#### REFERENCES

- Adebayo, T. S., Altuntaş, M., Goyibnazarov, S., Agyekum, E. B., Zawbaa, H. M., & Kamel, S. (2022a). Dynamic effect of disintegrated energy consumption and economic complexity on environmental degradation in top economic complexity economies. *Energy Reports*, 8, 12832–12842.
- Adebayo, T. S., Oladipupo, S. D., Adeshola, I., & Rjoub, H. (2022b). Wavelet analysis of impact of renewable energy consumption and technological innovation on CO2 emissions: evidence from Portugal. *Environmental Science and Pollution Research*, 29(16), 23887–23904.
- Adebayo, T. S., Rjoub, H., Akadiri, S. S., Oladipupo, S. D., Sharif, A., & Adeshola, I. (2022c). The role of economic complexity in the environmental Kuznets curve of MINT economies: evidence from method of moments quantile regression. *Environmental Science and Pollution Research*, 29(16), 24248–24260.
- Ahmad, M., Khan, Z., Rahman, Z. U., Khattak, S. I., & Khan, Z. U. (2021). Can innovation shocks determine CO2 emissions (CO2e) in the OECD economies? A new perspective. *Economics of Innovation and New Technology*, 30(1), 89–109.
- Albulescu, C. T., Boatca-Barabas, M. E., & Diaconescu, A. (2022). The Asymmetric Effect of Environmental Policy Stringency on CO2 emissions in OECD Countries. *Environmental Science and Pollution Research*, 29(18), 27311–27327.
- Dai, S., & Du, X. (2023). Discovering the role of trade diversification, natural resources, and environmental policy stringency on ecological sustainability in the BRICST region. *Resources Policy*, *85*, 103868.

**Citation Information:** Kohli, M., & Lal Sharma, R. (2025) "Co2 emissions and green technology: assessing the role of energy prices to achieve an environmental sustainability in brics countries". *Academy of Marketing Studies Journal, 29*(S4), 1-17.

- Ding, Q., Khattak, S. I., & Ahmad, M. (2021). Towards sustainable production and consumption: Assessing the impact of energy productivity and eco-innovation on consumption-based carbon dioxide emissions (CCO2) in G-7 nations. Sustainable Production and Consumption, 27, 254–268.
- Fatima, N., Yanting, Z., & Guohua, N. (2023). Interrelationship among environmental policy stringency, financial globalization in OECD countries, and CO2 emission with the role of technological innovation and financial development. *Environmental Science and Pollution Research*, 30(12), 34085–34100.
- Hafeez, M., Rehman, S. U., Faisal, C. N., Yang, J., Ullah, S., Kaium, M. A., & Malik, M. Y. (2022). Financial Efficiency and Its Impact on Renewable Energy Demand and CO2 Emissions: Do Eco-Innovations Matter for Highly Polluted Asian Economies?. *Sustainability*, 14(17), 10950.
- IEA. (2021). International Energy Agency Global Energy Review—CO2 Emissions in 2020. Cross Ref
- Jiang, Q., Rahman, Z. U., Zhang, X., & Islam, M. S. (2022). An assessment of the effect of green innovation, income, and energy use on consumption-based CO2 emissions: Empirical evidence from emerging nations BRICS. *Journal of Cleaner Production*, 365, 132636.
- Kuang, H., Akmal, Z., & Li, F. (2022). Measuring the effects of green technology innovations and renewable energy investment for reducing carbon emissions in China *Renewable Energy*, 197, 1–10.
- Li, S., Samour, A., Irfan, M., & Ali, M. (2023). Role of renewable energy and fiscal policy on trade adjusted carbon emissions: Evaluating the role of environmental policy stringency. *Renewable Energy*, 205, 156– 165.
- Li, Z., Kuo, Y. K., Mahmud, A. R., Nassani, A. A., Haffar, M., & Muda, I. (2022b). Integration of renewable energy, environmental policy stringency, and climate technologies in realizing environmental sustainability: Evidence from OECD countries. *Renewable Energy*, 196, 1376–1384.
- Mehmood, U., Tariq, S., Haq, Z. U., Nawaz, H., Ali, S., Murshed, M., & Iqbal, M. (2023). Evaluating the role of renewable energy and technology innovations in lowering CO2 emission: a Wavelet Coherence approach. *Environmental Science and Pollution Research*, 30(15), 44914–44927.
- Ning, L., Abbasi, K. R., Hussain, K., Alvarado, R., & Ramzan, M. (2023). Analyzing the role of green innovation and public-private partnerships in achieving sustainable development goals: a novel policy framework. *Environmental Science and Pollution Research*.
- OECD. (2023). OECD Stat. Cross Ref
- Rahman, M. M., Alam, K., & Velayutham, E. (2022). Reduction of CO2 emissions: The role of renewable energy, technological innovation and export quality. *Energy Reports*, *8*, 2793–2805.
- Ramzan, M., Abbasi, K. R., Salman, A., Dagar, V., Alvarado, R., & Kagzi, M. (2023). Towards the dream of go green: An empirical importance of green innovation and financial depth for environmental neutrality in world's top 10 greenest economies. *Technological Forecasting and Social Change*, 189, 122370.
- Sezgin, F. H., Bayar, Y., Herta, L., & Gavriletea, M. D. (2021). Do Environmental Stringency Policies and Human Development Reduce CO2 Emissions? Evidence from G7 and BRICS Economies. *International Journal of Environmental Research and Public Health*, 18(13), 6727.
- Sharif, A., Baris-Tuzemen, O., Uzuner, G., Ozturk, I., & Sinha, A. (2020). Revisiting the role of renewable and non-renewable energy consumption on Turkey's ecological footprint: Evidence from Quantile ARDL approach. Sustainable Cities and Society, 57, 102138.
- Shen, Y., & Zhang, X. (2023). Intelligent manufacturing, green technological innovation and environmental pollution. *Journal of Innovation and Knowledge*, 8(3), 100384.
- Su, Y., Zou, Z., Ma, X., & Ji, J. (2022). Understanding the relationships between the development of the construction sector, carbon emissions, and economic growth in China: Supply-chain level analysis based on the structural production layer difference approach. *Sustainable Production and Consumption*, 29, 730–743.
- Sun, Y., Anwar, A., Razzaq, A., Liang, X., & Siddique, M. (2022). Asymmetric role of renewable energy, green innovation, and globalization in deriving environmental sustainability: Evidence from top-10 polluted countries. *Renewable Energy*, 185, 280–290.
- Umar, M., & Safi, A. (2023). Do green finance and innovation matter for environmental protection? A case of OECD economies. *Energy Economics*, 119, 106560.

Received: 04-Mar-2025, Manuscript No. AMSJ-25-15732; Editor assigned: 05-Mar-2025, PreQC No. AMSJ-25-15732 (PQ); Reviewed: 20-Mar-2025, QC No. AMSJ-25-15732; Revised: 27-Mar-2025, Manuscript No. AMSJ-25-15732 (R);Published:18-Apr-2025